Date of planning: 16 / 3 / 2025

PERIOD 79:

LESSON PLAN

(Based on Official Letter No. 5512/BGDÐT-GDTrH dated December 18, 2020 of the MOET)

REVIEW 3

Lesson 1: Language

I. OBJECTIVES

By the end of this lesson, Ss will be able to:

1. Knowledge

- revise the language Ss have learnt in Units 6-8.
- introduce the review by asking Ss if they remember what they have learnt so far in terms of language.

2. Competences

- Develop communication skills and creativity;
- Be collaborative and supportive in pair work and teamwork;
- Actively join in class activities.

3. Personal qualities

- Be aware of conservation issues and think of new ways to protect animals;
- Develop self-study skills.

II. MATERIALS

- Grade 12 textbook, Review 3
- Computer connected to the Internet
- Projector / TV
- hoclieu.vn

Assumption

Anticipated difficulties	Solutions
Students are reluctant to work in groups.	Encourage students to work in pairs and in groups so that they can help each other.Provide feedback and help if necessary.
Students may lack vocabulary to deliver a speech.	 Explain expectations for each task in detail. Continue to explain task expectations in small chunks (before every activity). Provide vocabulary and useful language before assigning tasks. Encourage students to work in groups so that they can help each other.



III. PROCEDURES

- **1. WARM-UP** (5 mins)
- a. Objectives:
- To create a friendly and lively atmosphere in the classroom;
- To set the context for the listening and reading part;
- To enhance students' skills of cooperating with teammates.

b. Content:

- Watching a video
- c. Expected outcomes:
- Students can list some types of pollution.
- d. Organisation:

TEACHER'S ACTIVITIES	STUDENTS' ACTIVITIES	CONTENTS
Hidden words - Teacher divides the class into two teams. - Teacher asks students to pick one paper from a box. - Then the student has to use body language or speech to express the meaning of the word (without mentioning the word). The rest of the class guess what that word is. - The team with more words becomes the winner.	Students work in groups.Some students go to the board.The rest guess what the word is.	Suggested words: 1. Enclosure 2. Mammal 3. Primate 4. Loss 5. Extinct 6. Captivity 7. Conserve 8. Survive 9. Biodiversity 10. clearance

e. Assessment

- T observes and gives feedback.

2. ACTIVITY 1: pronunciation (15 mins)

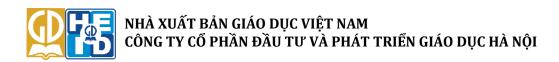
a. Objectives:

- To check if Ss can identify different sounds and provide further pronunciation practice;
- To check if Ss can identify word stress and provide further pronunciation practice;
- To help Ss review homophones;
- To check whether Ss can identify the parts where the linking /r/ can appear;
- To check whether Ss can identify the parts where assimilation can occur.

b. Content:

- Task 1: Mark the letter A, B, C, or D to indicate the word whose underlined part differs from the other three in pronunciation.
- Task 2: Mark the letter A, B, C, or D to indicate the word which differs from the other three in the position of the main stress.





- Task 3: Listen and complete the sentences with the correct words. Then practice saying them in pairs.
- Task 4: Mark \bigcirc the places where the linking r/can appear. Listen and check. Then practise saying the sentences in pairs.
- Task 5: Read the sentences and underline the parts where assimilation can occur. Focus on the highlighted parts. Listen and check. Then practise saying the sentences in pairs.

c. Expected outcomes:

- Students can identify some new words related to the topic.

TEACHER'S ACTIVITIES	STUDENTS' ACTIVITIES	CONTENTS
TASK 1 - Have Ss pronounce all words, pay attention to the underlined sounds.	- Students read the words.	Suggested answer: 1. B 2. D
 - If there is any word whose pronunciation Ss are not sure about, tell them to skip it and focus on the others. If any two words share the same underlined sounds, they cannot be the correct answers. If not, one of them is the correct answer. - Have Ss compare their answers in pairs. - Check the answers with the class. - Have Ss work in pairs to practise saying these words. 	Choose the answer.Compare their answers in pair.	
TASK 2 - Have Ss pronounce all words, pay attention to the word stress. - If there is any word whose stress Ss are not sure about, tell Ss to skip it and focus on the others. If any two words share the same stress, they cannot be the correct answers. If not, one of them is the correct answer. - Have Ss compare their answers in pairs. - Check the answers with the class.	 Students pronounce all words. Choose the answer. - Compare their answers in pair.	Suggested answer: 3. A 4. C
TASK 3 - Ask Ss to read the sentences 1-2. Tell them that two words to fill in the gaps are homophones. Review the knowledge about homophones on the board or go to Language sections in Unit 6. - Tell Ss to listen and complete the sentences with the correct words.	Listen to the tape.Fill in the missing words.Compare their answers.	Suggested answer: 1. We often see some sea turtles on the beach. 2. This is not the right way to write an email.



 - Have Ss compare their answers in pairs and explain why they are homophones. - Play the recording for Ss to listen, pausing after each sentence for Ss to check their answers. - Have Ss work in pairs to practise saying these sentences. 		
TASK 4 - Ask Ss to read the sentences 1-2 and try to the sounds between which the linking /r/ can appear by themselves. Review the knowledge about linking /r/ on the board or go to Language sections in Unit 7. - Tell Ss to listen and check their answers. - Play the recording for Ss to listen, pausing after each sentence to check the answers with the class. - Have Ss work in pairs to practise saying these sentences.	 Students read the sentences and link the sounds. Students listen to the tape and check. Students work in pairs and practice saying these sentences. 	Suggested answer 1. A number of nature reserves have been created to protect rare animals. 2. There is an event far away from our city, so I had to travel by plane.
TASK 5 - Ask Ss to read the sentences and pay attention to the highlighted words. - Tell Ss to listen and identify the parts where assimilation can occur. - Play the recording for Ss to listen, pausing after each sentence to check the answers with the class. - Tell Ss to explain how assimilation can occur in these parts. - Have Ss work in pairs to practise saying these sentences.	 Students read the sentences Students listen and identify the parts where assimilation occurs. Students practice saying the sentences. 	Suggested answer: 1. My brother was in Paris to see an exhibition on modern media. 2. They wrote many reports about how to protect pandas in China

- Teacher checks students' pronunciation and gives feedback.

3. ACTIVITY 2: VOCABULARY (15 mins)

a. Objectives:

- To help Ss review topic-related words and phrases from Units 6-8, and provide further vocabulary practice;
- To help Ss review topic-related words and phrases from Units 6-8, and provide further vocabulary practice;
- To help Ss review topic-related words and phrases from Units 6-8, and provide further vocabulary practice.

b. Content:

- Task 1: Complete the sentences. (p.112)



- Task 2: Choose the word CLOSEST in meaning to the underlined word. (p.112)
- Task 3: Choose the word OPPOSITE in meaning to the underlined word. (p.112)
- Task 4: Choose the best answer. (p.113)

c. Expected outcomes:

- Students can successfully finish all the tasks.

TEACHER'S ACTIVITIES	STUDENTS' ACTIVITIES	CONTENTS
Task 1: What are the missing letters? Complete the sentences using the pictures. (3 mins)		
 - Ask Ss to read the sentences 1-4 and try to understand the general meaning of each sentence. - Tell Ss to predict the words and/or phrases using the photos and beginning letters provided. - Ask Ss to compare their answers in pairs. - Confirm the correct answers. 	Students read the sentencesStudents predict the words.Students compare their answers in pair.	Suggested answer 1- chatbot 2- viewers 3- extinct 4- facial recognition
Task 2: Mark the letter A, B, C, or D to word. (4 mins)	indicate the word CLOSEST in	n meaning to the underlined
 - Ask Ss to read and try to understand the meaning of each sentence. - Tell Ss to replace the underlined word with each of the words from four options. - If they are not sure about the meaning of any word, skip it and focus on the others. - The words that change the meaning of the sentence cannot be the correct answers. - Ask Ss to share their answers with the class. - Confirm the correct answers. 	- Students work independently to do the activity Students compare the answers in pairs.	Key: 1. B 2. D
Task 3: Mark the letter A, B, C, or D to indicate the word OPPOSITE in meaning to the underlined word. (4 mins)		
 Ask Ss to read and try to understand the meaning of each sentence. Tell Ss to replace the underlined word with each of the words from four options. If they are not sure about the meaning of any word, skip it and focus on the others. The word that makes the meaning of the sentence opposite can be the correct answer. 	Students work independently to do the activity.Students compare the answers in pairs.	Answer key: 1. A 2. C



- Ask Ss to share their answers with the		
class.		
- Confirm the correct answers.		
Task 4: mark the letter A, B, C, or D to	indicate the correct answer. (4	mins)
- Ask Ss to do the activity individually and	- Students work individually	Answer key:
tell Ss to read and try to understand the	to complete the sentences	1- A; 2- C; 3- A; 4- B; 5- D;
meaning of each sentence.	- Students share and check	6- B; 7-D; 8- B
- Have Ss look through four options and	the answers.	
tell them to put each word from four		
options into the gap.		
- Tell them to choose the word that makes		
the sentence meaningful.		
- Ask individual Ss to share their answers		
with the class.		
- Confirm the correct answers.		

- Teacher checks students' exercises individually and gives feedback.

4. ACTIVITY 3: GRAMMAR (10 mins)

a. Objectives:

- To help Ss revise the uses of active and passive causatives, and adverbial clauses of manner and condition;
- To help Ss revise the uses of adverbial clauses of manner, result, condition and comparison;
- To help Ss revise the uses of active and passive causatives, adverbial clauses of manner, result, condition and comparison.

b. Content:

- Task 1: Mark the letter A, B, C, or D to indicate the correct answer.
- Task 2: Mark the letter A, B, C, or D to indicate the sentence that best combines each pair of sentences.
- Task 3: Mark the letter A, B, C, or D to indicate the underlined part that needs correction in each of the following sentences.

c. Expected outcomes:

- Ss can successfully finish all the tasks.

TEACHER'S ACTIVITIES	STUDENTS' ACTIVITIES	CONTENTS
Mark the letter A, B, C, or D to indicate the correct answer. (3 mins)		
 Ask Ss to read each sentence first and check the meaning. Tell Ss to identify the grammar point needed for the gap by studying four options. 	Students work in individually to follow finish the task.Students compare their	Suggested answers 1. A; 2. A; 3. B; 4. D
	answers.	



 Tell Ss to eliminate the options that can be grammatically incorrect. In weaker classes, categorize these sentences into groups corresponding to the grammar points Ss learnt in Units 6-8 and quickly review the uses of the grammar points on the board or go back to Language 		
sections in these Units. - Then have them compare answers in pairs, before confirming answers as a class.		
Mark the letter A, B, C, or D to indicate the mins)	sentence that best combines ea	ch pair of sentences. (3
 - Have Ss work in pairs. Tell them to read the sentences carefully and study the relationship between these sentences (e.g. 1. manner, 2. result, 3. condition, 4. result). - Tell Ss to read four options and choose the option that: - best represents the relationship between two sentences; - is grammatically incorrect; and - does not change the meaning of the original sentences - Have Ss compare their answers in pairs. - Confirm the correct answers with the whole class. 	- Students work in individually to follow finish the task Students compare their answers.	Suggested answer 1. D; 2. B; 3. A; 4. C
Mark the letter A, B, C, or D to indicate the following sentences. (4 mins)	underlined part that needs cor	rection in each of the
 Tell Ss to read the whole sentence and focus on the underlined words/ phrases. Check whether these underlined words/ phrases are grammatically correct or not by studying both the underlined parts, the phrases and the sentences that contain these parts. If you're not sure about a choice, skip it and focus on others to see if you can find the mistake in these choices or not. Then have Ss compare answers and correct the mistakes in pairs, before confirming answers as a class. 	- Students work in individually to follow finish the task Students compare their answers.	Suggested answer 1. A => so 2. C => as 3. C => if 4. C => updated

- Teacher's observation on Ss' performance.
- Teacher's feedback and peers' feedback.



5. CONSOLIDATION

- a. Wrap-up
- Teacher asks students to talk about what they have learnt in the lesson.
- b. Homework
- Do exercises in the workbook.



Date of planning: 16 / 3 / 2025

PERIOD 80:

LESSON PLAN

(Based on Official Letter No. 5512/BGDÐT-GDTrH dated December 18, 2020 of the MOET)

REVIEW 3 Lesson 2: Skills

I. OBJECTIVES

By the end of this lesson, Ss will be able to:

1. Knowledge

- revise the skills Ss have learnt in Units 6-8.
- introduce the review by asking Ss if they remember what they have learnt so far in terms of skills.

2. Competences

- Develop communication skills and creativity;
- Be collaborative and supportive in pair work and teamwork;
- Actively join in class activities.

3. Personal qualities

- Be aware of conservation issues and think of new ways to protect animals;
- Develop self-study skills.

II. MATERIALS

- Grade 12 textbook, Review 3
- Computer connected to the Internet
- Projector / TV
- hoclieu.vn

Assumption

Anticipated difficulties	Solutions
Students are reluctant to work in groups.	Encourage students to work in pairs and in groups so that they can help each other.Provide feedback and help if necessary.
Students may lack vocabulary to deliver a	 Explain expectations for each task in detail. Continue to explain task expectations in small chunks (before every activity).
speech.	- Provide vocabulary and useful language before assigning tasks.
	- Encourage students to work in groups so that they can help each other.

III. PROCEDURES



1. WARM-UP (5 mins)

a. Objectives:

- To create a friendly and lively atmosphere in the classroom;
- To set the context for the listening and reading part;
- To enhance students' skills of cooperating with teammates.

b. Content:

- Watching a video

c. Expected outcomes:

- Students can list some types of pollution.

d. Organisation:

TEACHER'S ACTIVITIES	STUDENTS' ACTIVITIES	CONTENTS
Video - Teacher asks students to watch a short video.	- Watch the video	https://www.youtube.com/watc h?v=bgiPTUy2RqI

e. Assessment

- T observes and gives feedback.

2. ACTIVITY 1: Listening (20 mins)

a. Objectives:

- To help Ss practise listening for the main idea;
- To help Ss practise listening for specific information.

b. Content:

- Task 1: Listen and choose the factors that have affected the blue whale population. There is one extra option.
- Task 2: Listen again and choose the correct answer A, B, or C.

c. Expected outcomes:

- Students can successfully finish all the tasks.

TEACHER'S ACTIVITIES	STUDENTS' ACTIVITIES	CONTENTS
TASK 1		Suggested answer:
- Focus Ss' attention on blue whales by showing them a photo of a blue whale and ask them whether they know anything about this animal.	- Students listen and choose the factors that have affected the blue whale	A, B, D, E
- Tell Ss that they are going to hear a talk about the blue whale population. Ask Ss to read through five factors that have affected the blue whale population and predict what can be the major reasons.		



 Call on some Ss to share their predictions. Remind Ss to choose four of the factors that have affected the blue whale population while they are listening. Play the recording for Ss to listen to check. Confirm the correct answers. Ask Ss to give the clues that help them work out the answer. 		
 - Ask Ss to look at the questions and underline the key words. Then tell them to look through the options following each question and try to identify the differences between them. - Play the recording again and have Ss listen and choose the correct answers. - Have Ss work in pairs to compare their answers. - Check the answers as a class. - In weaker classes, play the recording again, pausing after the clues. In stronger classes, ask Ss to provide the clues for their answers. 	- Students listen and choose the best answer.	Suggested answer: 1-B; 2-A; 3-C; 4-C

- Teacher checks students' pronunciation and gives feedback.

3. ACTIVITY 2: Speaking (20 mins)

a. Objectives:

- To help Ss develop the ideas for the speaking task;
- To give Ss an opportunity to take part in a group discussion, then report their discussion to the whole class;
- To help Ss review topic-related words and phrases from Units 6-8, and provide further vocabulary practice.

b. Content:

- Task 1: Work in pairs. match the threats facing blue whales with the solutions. (p.114)
- Task 2: Choose the word CLOSEST in meaning to the underlined word. (p.114,115)

c. Expected outcomes:

- Students can successfully finish all the tasks.

TEACHER'S ACTIVITIES	STUDENTS' ACTIVITIES	CONTENTS		
Task 1: Work in pairs. Match the threats facing blue whales with the solutions. (10 mins)				



- Have Ss read through the threats and solutions. Draw the table on the board if necessary.
- Ask them to work in pairs to match the threats facing blue whales with the appropriate solutions.
- Walk around the class to offer help if necessary.
- Invite some pairs to share the answers.
- Confirm the answers as a class.

- Students work in pairs and match the threats with the solutions
- Suggested answer 1-B; 2-A; 3-D; 4-C

- Task 2: Work in groups. Discuss each solution above and think about what each individual can do
- Ask Ss to look at the solutions from activity 1 in Speaking again. Then tell them to think about what each individual can do to help save blue whales.

to help save the blue whales. Then report to the class. (10 mins)

- Have Ss work in groups and discuss what each individual can do to help save blue whales.
- Walk around the class to offer help if necessary.
- Invite some groups to present summary of their group discussion to the class.
- Students work in groups to discuss each solution above and think about what each individual can do to help save the blue whales.
- Present to the class

Key:

Discussion sample:

A: As you may know, the blue whale population is decreasing rapidly for several reasons. In your opinion, what should each individual do to protect blue whales?

B: Well, I think fishermen should change ship routes away from the habitats of blue whales because it can prevent blue whales from being hit and injured by large ships.

C: I totally agree with B. We should also raise people's awareness about plastic pollution that can cause the death of blue whales.

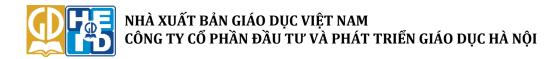
A: That's a good idea. Each individual should reduce plastic use because it helps blue whales avoid swallowing these things, which can cause their death.

e. Assessment

- Teacher checks students' exercises individually and gives feedback.

5. CONSOLIDATION





a. Wrap-up

- Teacher asks students to talk about what they have learnt in the lesson.

b. Homework

- Do exercises in the workbook.



Date of planning: 16 / 3 / 2025

PERIOD 81:

LESSON PLAN

(Based on Official Letter No. 5512/BGDDT-GDTrH dated December 18, 2020 of the MOET)

REVIEW 3 Lesson 3: Skills

I. OBJECTIVES

By the end of this lesson, Ss will be able to:

1. Knowledge

- revise the skills Ss have learnt in Units 6-8.
- introduce the review by asking Ss if they remember what they have learnt so far in terms of skills.

2. Competences

- Develop communication skills and creativity;
- Be collaborative and supportive in pair work and teamwork;
- Actively join in class activities.

3. Personal qualities

- Be aware of conservation issues and think of new ways to protect animals;
- Develop self-study skills.

II. MATERIALS

- Grade 12 textbook, Review 3
- Computer connected to the Internet
- Projector / TV
- hoclieu.vn

Assumption

Anticipated difficulties	Solutions	
Students are reluctant to work in groups.	Encourage students to work in pairs and in groups so that they can help each other.Provide feedback and help if necessary.	
Students may lack vocabulary to deliver a speech.	Explain expectations for each task in detail.Continue to explain task expectations in small chunks (before every activity).	
	- Provide vocabulary and useful language before assigning tasks.	
	- Encourage students to work in groups so that they can help each other.	

III. PROCEDURES



1. WARM-UP (5 mins)

a. Objectives:

- To create a friendly and lively atmosphere in the classroom;
- To set the context for the listening and reading part;
- To enhance students' skills of cooperating with teammates.

b. Content:

- Watching a video

c. Expected outcomes:

- Students can list some types of pollution.

d. Organisation:

TEACHER'S ACTIVITIES	STUDENTS' ACTIVITIES	CONTENTS
Video - Teacher asks students to watch a short video.	- Watch the video	https://www.youtube.com/watc h?v=DNJhyEahKjg

e. Assessment

- T observes and gives feedback.

2. ACTIVITY 1: Reading (20 mins)

a. Objectives:

- To help Ss practise reading for the main idea;
- To help Ss practise reading for the specific information;

b. Content:

- Task 1: Read the article below. match each section (A–C) with the heading (1–5). There are TWO extra headings.
- Task 2: Read the article again. Choose the correct answer A, B, C, or D.

c. Expected outcomes:

- Ss can successfully finish all the tasks.

TEACHER'S ACTIVITIES	STUDENTS' ACTIVITIES	CONTENTS		
Read the article below. Match each section (A–C) with the heading (1–5). There are TWO extra headings. (10 mins)				
 - Have Ss read five headings provided in the box first and check their understanding. - Then ask Ss to read the whole text once. For each paragraph, tell Ss to read the first and the last sentences of the paragraph, which can possibly help them get the main idea. After that, Ss look through the headings again and match the paragraph with the heading 	 Students work in individually to find the suitable heading for each paragraph. Students compare their answers. 	Suggested answers A - 5; B - 2; C - 4		



containing most relevant/ suitable information.

- Put Ss into pairs to do the activity.
- Check answers as a class. Explain why options A and C are wrong, e.g. No paragraph mentioned the changes in users' appearance, and paragraph 1 only mentioned that "AI can automatically change data into various forms", but it did not tell readers about writing a newspaper automatically.

Read the article again. Choose the correct answer A, B, C, or D. (10 mins)

- Have Ss read through the questions and the options. Make sure Ss understand the questions.
- Ask Ss to underline the key words in each question.
- Then have Ss read the text. For each question, tell Ss to locate the key words as well as the paraphrases of these key words in the text and decide the best option for each question.
- Have Ss work in pairs to compare their answers.
- Check the answers as a class and ask Ss to explain their choice.

For question 1, the article mainly discusses the benefits of AI in mass media.

For question 2, in paragraph 1, the article does not tell readers that AI can help journalists express their opinions.

For question 3, "face recognition" is mentioned as a typical example of how AI can make social platforms safer for the users. It is used as a way of supporting the main idea.

For question 4, in paragraph 3, the last sentence indicates that a number of channels or programmes will be recommended for the users. This means that AI can help people choose their favorite programmes.

- Students work in individually to finish the task.
- Students compare their answers.

Suggested answer

1-B; 2-C; 3-A; 4-D

Reading comprehension MCQs (for inferences)

- Read the question and four options.
 Underline the key words in each option.
- 2. Read the parts that contain the relevant information. Note that the key words in the options may be paraphrased in the text.
- 3. Check whether the information in each option can be inferred from these parts (i.e., it may not be stated directly in the text, but is true basing on the information given) and eliminate the options that contain the irrelevant information.

e. Assessment

- Teacher's observation on Ss' performance.
- Teacher's feedback and peers' feedback.



3. ACTIVITY 3: Writing (20 mins)

a. Objectives:

- To help Ss practise writing an essay about the benefits and possible problems of using AI in creating content on the mass media;

b. Content:

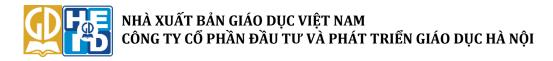
- Write an essay (180–200 words)
- c. Expected outcomes:
- Ss can successfully finish the task.
- d. Organisation

TEACHER'S ACTIVITIES	STUDENTS' ACTIVITIES	CONTENTS		
Write an essay (180–200 words) about the benefits of using ai in creating content for the mass media and the problems caused by it. Select and combine information from Reading and the suggested ideas below. (20 mins)				
AI in creating contents on the mass media and reasons. - Ask Ss to make a list of the benefits and possible problems of using AI in creating content on the mass media. Tell Ss to select and combine the information from the text in Reading and from the table in Writing. - Have Ss work in pairs. Ask them to discuss the organization of the text. - Give Ss enough time to write an essay (150-180 words) about the benefits and possible problems of using AI in creating content on the mass media. Set a time limit depending on the Ss' ability level. - Walk around the class and offer help if necessary. - If time allows, ask Ss to swap their essays with a partner for peer review. Encourage them to make revisions based on peer feedback and then proofread it carefully for any mechanical mistakes such as spelling, punctuation, and capitalisation. - Collect Ss' essays to mark and provide written feedback in the next lesson. - In weaker classes, provide Ss with the outline below.	- Students work in individually to find the suitable heading for each paragraph Students compare their answers.	Suggested answers 1-E; 2-B; 3-D		

5. CONSOLIDATION

a. Wrap-up





- Teacher asks students to talk about what they have learnt in the lesson.

b. Homework

- Do exercises in the workbook.

